

RJF0605DPD

Silicon N Channel MOS FET Series Power Switching R07DS0714EJ0100 Rev.1.00 Apr 17, 2012

Datasheet

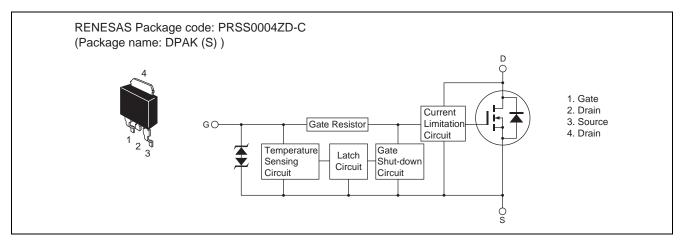
Description

This FET has the over temperature shut-down capability sensing to the junction temperature. This FET has the built-in over temperature shut-down circuit in the gate area. And this circuit operation to shut-down the gate voltage in case of high junction temperature like applying over power consumption, over current etc..

Features

- Logic level operation (4 V Gate drive).
- Built-in the over temperature shut-down circuit.
- High endurance capability against to the short circuit.
- Latch type shut down operation (need 0 voltage recovery).
- Built-in the current limitation circuit.
- Power supply voltage applies 12 V and 24 V.
- For Industrial applications

Outline



Absolute Maximum Ratings

 $(Ta = 25^{\circ}C)$

Item	Symbol	Ratings	Unit	
Drain to source voltage	V _{DSS}	60	V	
Gate to source voltage	V _{GSS}	16	V	
Gate to source voltage	V _{GSS}	-2.5	V	
Drain current	ID Note3	20	А	
Body-drain diode reverse drain current	I _{DR}	20	А	
Avalanche current	I _{AP} Note 2	6.7	А	
Avalanche energy	E _{AR} ^{Note 2}	192	mJ	
Channel dissipation	Pch Note 1	40	W	
Channel temperature	Tch	150	°C	
Storage temperature	Tstg	-55 to +150	°C	

Notes: 1. Value at Tc = 25°C

2. Tch = 25° C, Rg $\geq 50 \Omega$

3. It provides by the current limitation lower bound value.



Typical Operation Characteristics

						$(Ta = 25^{\circ}C)$
ltem	Symbol	Min	Тур	Max	Unit	Test Conditions
Input voltage	V _{IH}	3.5	—	—	V	
	V _{IL}	_	—	1.2	V	
Input current	I _{IH1}	—	—	100	μΑ	Vi = 8 V, V _{DS} = 0
(Gate non shut down)	I _{IH2}	—	—	50	μΑ	$Vi = 3.5 V, V_{DS} = 0$
	IIL	—	—	1	μΑ	Vi = 1.2 V, V _{DS} = 0
Input current	I _{IH(sd)1}	—	0.8	—	mA	$Vi = 8 V, V_{DS} = 0$
(Gate shut down)	I _{IH(sd)2}	—	0.35	—	mA	$Vi = 3.5 V, V_{DS} = 0$
Shut down temperature	Tsd	—	175	—	°C	Channel temperature
Gate operation voltage	Vop	3.5	_	12	V	
Drain current (Current limitation value)	I _{D limt}	20	_	_	A	$V_{GS} = 5 V, V_{DS} = 10 V^{Note 4}$

Note: 4. Pulse test

Electrical Characteristics

						$(Ta = 25^{\circ}C)$
Item	Symbol	Min	Тур	Max	Unit	Test Conditions
Drain current	I _{D1}	_	—	35	А	$V_{GS} = 3.5 \text{ V}, V_{DS} = 10 \text{ V}^{Note 5}$
	I _{D2}	_	_	10	mA	$V_{GS} = 1.2 \text{ V}, V_{DS} = 10 \text{ V}$
	I _{D3}	20	—	—	А	$V_{GS} = 5 \text{ V}, \text{ V}_{DS} = 10 \text{ V}^{\text{Note 5}}$
Drain to source breakdown voltage	V _{(BR)DSS}	60	-	—	V	$I_{D} = 10 \text{ mA}, V_{GS} = 0$
Gate to source breakdown	V _{(BR)GSS}	16	—	—	V	$I_{G} = 800 \ \mu A, \ V_{DS} = 0$
voltage	V _{(BR)GSS}	-2.5	—	—	V	$I_G = -100 \ \mu A, \ V_{DS} = 0$
Gate to source leak current	I _{GSS1}	_	_	100	μΑ	$V_{GS} = 8 V, V_{DS} = 0$
	I _{GSS2}	_	_	50	μΑ	$V_{GS} = 3.5 \text{ V}, V_{DS} = 0$
	I _{GSS3}	_	_	1	μΑ	$V_{GS} = 1.2 \text{ V}, V_{DS} = 0$
	I _{GSS4}	_	_	-100	μΑ	$V_{GS} = -2.4 \text{ V}, V_{DS} = 0$
Input current (shut down)	I _{GS(OP)1}	_	0.8	—	mA	$V_{GS} = 8 V, V_{DS} = 0$
	I _{GS(OP)2}	_	0.35	—	mA	$V_{GS} = 3.5 \text{ V}, V_{DS} = 0$
Zero gate voltage drain current	I _{DSS}	—	_	10	μA	$V_{DS} = 32 V, V_{GS} = 0$
Gate to source cutoff voltage	V _{GS(off)}	1.1	_	2.1	V	$V_{DS} = 10 \text{ V}, \text{ I}_{D} = 1 \text{ mA}$
Forward transfer admittance	y _{fs}	12	21	—	S	$I_D = 10 \text{ A}, V_{DS} = 10 \text{ V}^{Note 5}$
Static drain to source on state	R _{DS(on)}	—	34	50	mΩ	$I_D = 10 \text{ A}, V_{GS} = 4 \text{ V}^{\text{Note 5}}$
resistance	R _{DS(on)}	_	24	38	mΩ	$I_D = 10 \text{ A}, V_{GS} = 10 \text{ V}^{Note 5}$
Output capacitance	Coss	_	450	—	pF	$V_{DS} = 10 \text{ V}, V_{GS} = 0, f = 1 \text{MHz}$
Turn-on delay time	t _{d(on)}	—	3	—	μS	V_{GS} = 10 V, I_D = 10 A, R_L = 3 Ω
Rise time	tr	—	10	—	μS	
Turn-off delay time	t _{d(off)}	—	4.4	—	μS	
Fall time	t _f	_	7.7	—	μs	
Body-drain diode forward voltage	V _{DF}	_	0.9	—	V	$I_F = 20 \text{ A}, V_{GS} = 0$
Body-drain diode reverse recovery time	t _{rr}	_	85.3	_	ns	$I_F = 20 \text{ A}, V_{GS} = 0$ $di_F/dt = 50 \text{ A}/\mu \text{s}$
Over load shut down	t _{os1}		0.3		ms	$V_{GS} = 5 V, V_{DD} = 16 V$
operation time Note 6	t _{os2}	_	0.2	—	ms	$V_{GS} = 5 V, V_{DD} = 24 V$

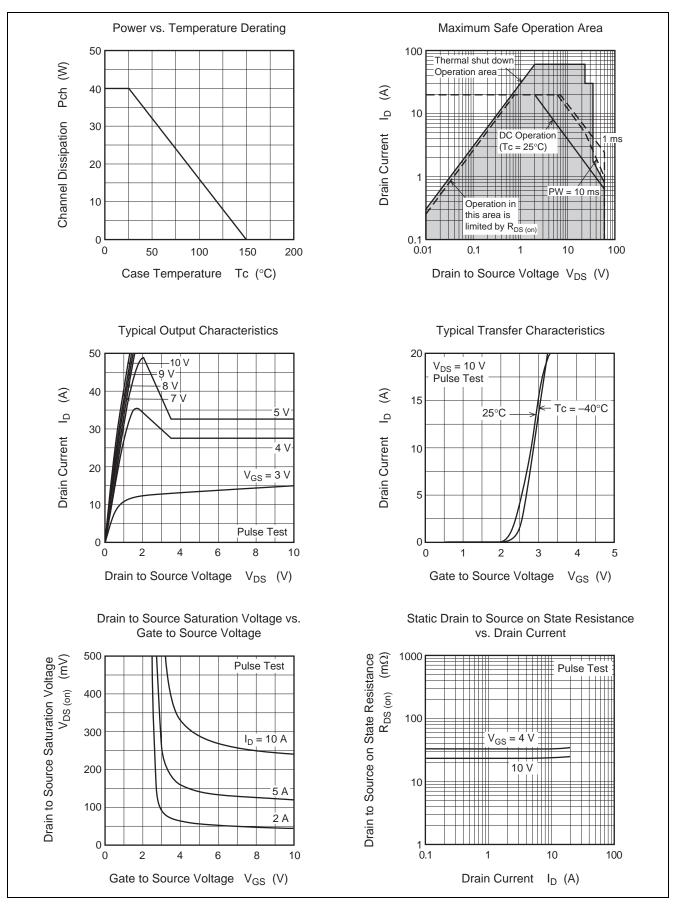
Notes: 5. Pulse test

6. Including the junction temperature rise of the over loaded condition.

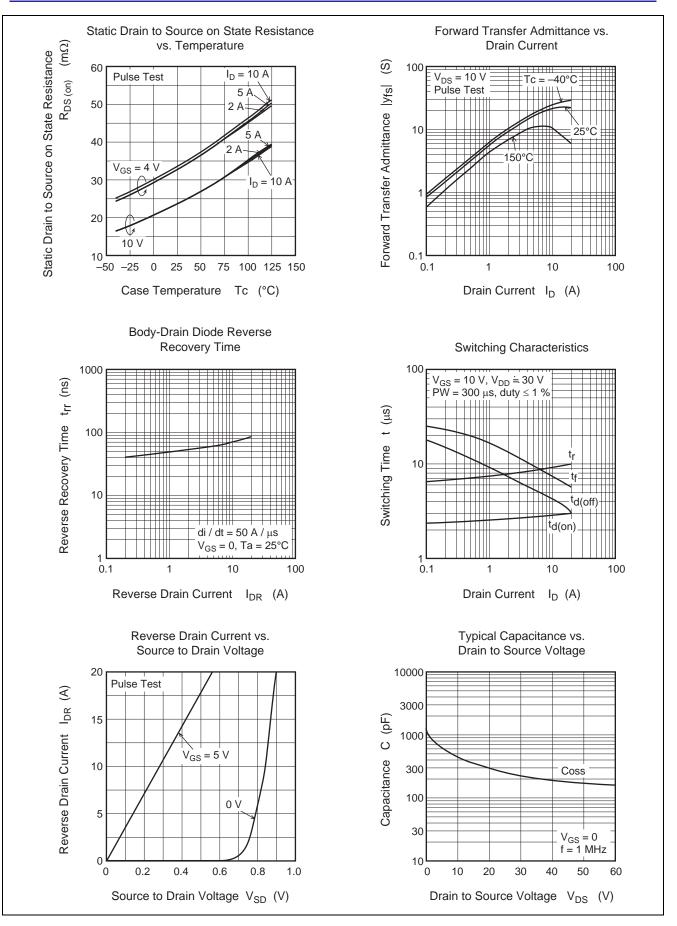
R07DS0714EJ0100	Rev.1.00
Apr 17, 2012	



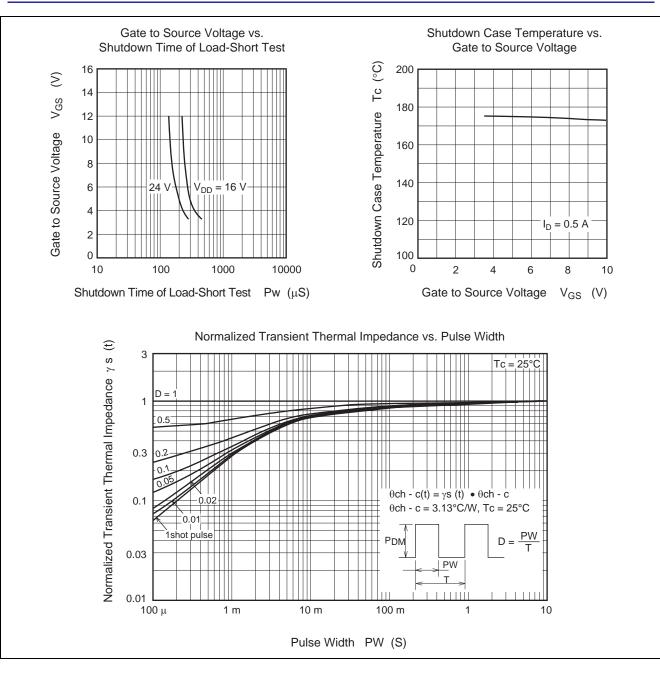
Main Characteristics



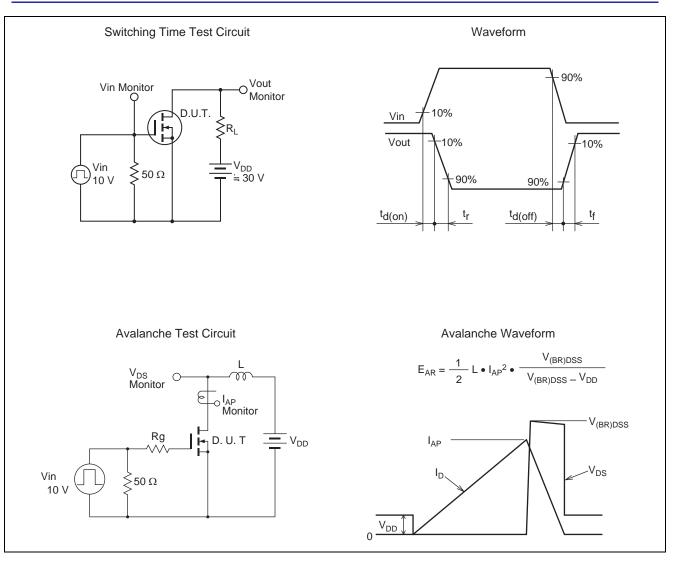






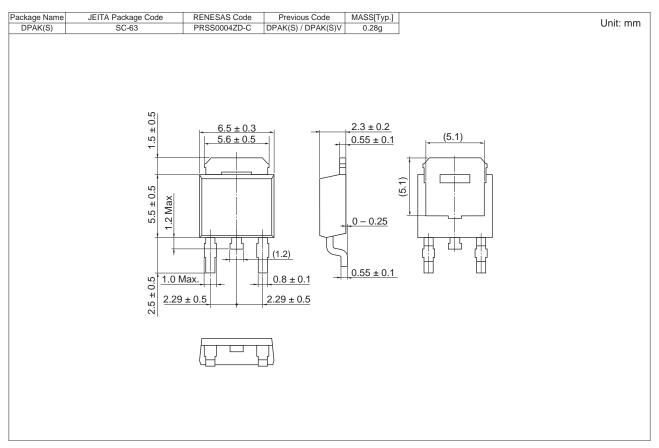








Package Dimensions



Ordering Information

Orderable Part Number	Quantity	Shipping Container
RJF0605DPD-00-J3	3000 pcs	Taping

Note: The symbol of 2nd "-" is occasionally presented as "#".



Notice

- 1. All information included in this document is current as of the date this document is issued. Such information, however, is subject to change without any prior notice. Before purchasing or using any Renesas Electronics products listed herein, please confirm the latest product information with a Renesas Electronics sales office. Also, please pay regular and careful attention to additional and different information to be disclosed by Renesas Electronics such as that disclosed through our website.
- Renesas Electronics does not assume any liability for infringement of patents, copyrights, or other intellectual property rights of third parties by or arising from the use of Renesas Electronics products or technical information described in this document. No license, express, implied or otherwise, is granted hereby under any patents, copyrights or other intellectual property rights of Renesas Electronics or others.
- 3. You should not alter, modify, copy, or otherwise misappropriate any Renesas Electronics product, whether in whole or in part.
- 4. Descriptions of circuits, software and other related information in this document are provided only to illustrate the operation of semiconductor products and application examples. You are fully responsible for the incorporation of these circuits, software, and information in the design of your equipment. Renesas Electronics assumes no responsibility for any losses incurred by you or third parties arising from the use of these circuits, software, or information.
- 5. When exporting the products or technology described in this document, you should comply with the applicable export control laws and regulations and follow the procedures required by such laws and regulations. You should not use Renease Electronics products or the technology described in this document for any purpose relating to military applications or use by the military, including but not limited to the development of weapons of mass destruction. Renease Electronics products and technology may not be used for or incorporated into any products or systems whose manufacture, use, or sale is prohibited under any applicable domestic or foreign laws or regulations.
- 6. Renesas Electronics has used reasonable care in preparing the information included in this document, but Renesas Electronics does not warrant that such information is error free. Renesas Electronics assumes no liability whatsoever for any damages incurred by you resulting from errors in or omissions from the information included herein.
- 7. Renesas Electronics products are classified according to the following three quality grades: "Standard", "High Quality", and "Specific". The recommended applications for each Renesas Electronics product depends on the product's quality grade, as indicated below. You must check the quality grade of each Renesas Electronics product before using it in a particular application. You may not use any Renesas Electronics product for any application categorized as "Specific" without the prior written consent of Renesas Electronics. Further, you may not use any Renesas Electronics product for any application for which it is not intended without the prior written consent of Renesas Electronics shall not be in any way liable for any damages or losses incurred by you or third parties arising from the use of any Renesas Electronics product for an application categorized as "Specific" or tor which the product is not intended where you have failed to obtain the prior written consent of Renesas Electronics. The quality grade of each Renesas Electronics product for any application categorized as "Specific" or tor which the product is not intended where you have failed to obtain the prior written consent of Renesas Electronics. The quality grade of each Renesas Electronics product is expressly specified in a Renesas Electronics data sheets or data books, etc.
- "Standard": Computers; office equipment; communications equipment; test and measurement equipment; audio and visual equipment; home electronic appliances; machine tools
- personal electronic equipment; and industrial robots. "High Quality": Transportation equipment (automobiles, trains, ships, etc.); traffic control systems; anti-disaster systems; anti-crime systems; safety equipment; and medical equipment not specifically designed for life support.
- "Specific": Aircraft; aerospace equipment; submersible repeaters; nuclear reactor control systems; medical equipment or systems for life support (e.g. artificial life support devices or systems), surgical implantations, or healthcare intervention (e.g. excision, etc.), and any other applications or purposes that pose a direct threat to human life.
- 8. You should use the Renesas Electronics products described in this document within the range specified by Renesas Electronics, especially with respect to the maximum rating, operating supply voltage range, movement power voltage range, heat radiation characteristics, installation and other product characteristics. Renesas Electronics shall have no liability for malfunctions or damages arising out of the use of Renesas Electronics products beyond such specified ranges.
- 9. Although Renesas Electronics endeavors to improve the quality and reliability of its products, semiconductor products have specific characteristics such as the occurrence of failure at a certain rate and mafunctions under certain use conditions. Further, Renesas Electronics products are not subject to radiation resistance design. Please be sure to implement safety measures to guard them against the possibility of physical injury, and injury or damage caused by fire in the event of the failure of a Renesas Electronics product, such as safety design for hardware and software including but not limited to redundancy, fire control and mafunction prevention, appropriate treatment for aging degradation or any other appropriate measures. Because the evaluation of microcomputer software alone is very difficult, please evaluate the safety of the final products or system manufactured by you.
- 10. Please contact a Renesas Electronics sales office for details as to environmental matters such as the environmental compatibility of each Renesas Electronics product. Please use Renesas Electronics products in compliance with all applicable laws and regulations that regulate the inclusion or use of controlled substances, including without limitation, the EU RoHS Directive. Renesas Electronics assumes no liability for damages or losses occurring as a result of your noncompliance with applicable laws and regulations.
- 11. This document may not be reproduced or duplicated, in any form, in whole or in part, without prior written consent of Renesas Electronics.
- 12. Please contact a Renesas Electronics sales office if you have any questions regarding the information contained in this document or Renesas Electronics products, or if you have any other inquiries.
- (Note 1) "Renesas Electronics" as used in this document means Renesas Electronics Corporation and also includes its majority-owned subsidiaries
- (Note 2) "Renesas Electronics product(s)" means any product developed or manufactured by or for Renesas Electronics.

Refer to "http://www.renesas.com/" for the latest and detailed information



SALES OFFICES

Renesas Electronics Corporation

http://www.renesas.com

Renesas Electronics America Inc. 2880 Scott Boulders: 1+408-588-6130 Renesas Electronics Canada Limited 1101 Nicholson Road, Newmarket, Ontario L3Y 9C3, Canada Tel: +1-905-898-5441, Fax: +1-905-898-3220 Renesas Electronics Europe Limited Dukes Meadow, Milboard Road, Bourne End, Buckinghamshire, SL8 5FH, U.K Tel: +44-1628-585-100, Fax: +44+1628-585-900 Renesas Electronics Europe GmbH Arcadiastrasse 10, 40472 Düsseldorf, Germany Tel: +49-211-65030, Fax: +44-1628-585-900 Renesas Electronics Curope GmbH Arcadiastrasse 10, 40472 Düsseldorf, Germany Tel: +49-211-65030, Fax: +44-1628-585-900 Renesas Electronics Curope GmbH Arcadiastrasse 10, 40472 Düsseldorf, Germany Tel: +49-211-65030, Fax: +44-1628-585-900 Renesas Electronics (Shanghai) Co., Ltd. 7th Floor, Quantum Plaza, No.27 ZhiChunLu Haidian District, Beijing 100083, P.R.China Tel: +862-10-827-1155, Tex: +486-12-827-7679 Renesas Electronics (Shanghai) Co., Ltd. Unit 204, 205, A21A Center, No.1233 Lujiazui Ring Rd., Pudong District, Shanghai 200120, China Tel: +862-1-877-1818, Fax: +862-2-867-7858 Renesas Electronics Hong Kong Limited Unit 1001-1613, 16/F., Tower 2, Grand Century Place, 193 Prince Edward Road West, Mongkok, Kowloon, Hong Kong Tel: +862-2886-9318, Fax: +862-2886-9022/9044 Renesas Electronics Taiwan Co., Ltd. 15F, No. 363, Fu Shing North Road, Taipei, Taiwan Tel: +862-24175-9600, Fax: +886 2-8175-9670 Renesas Electronics Malaysia Sdn.Bhd. Unit 906, Block B, Menara Amcorp, Amcorp Trade Centre, No. 18, Jln Persiaran Barat, 46050 Petaling Jaya, Selangor Darul Ehsan, Malaysia Tel: +656-2715-9390, Fax: +656-2785-9300, Tel: +656-2715-9300, Fax: +886-2-8175-9670 Renesas Electronics Korea Co., Ltd. 11F, Samik Lavied' or Billog, 720-2 Veoksam-Dong, Kangnam-Ku, Seoul 135-080, Korea Tel: +60-37-955-930, Fax: +882-2558-5310