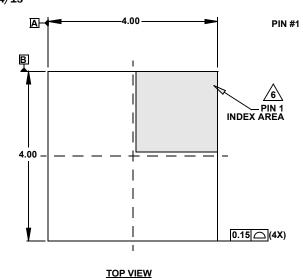
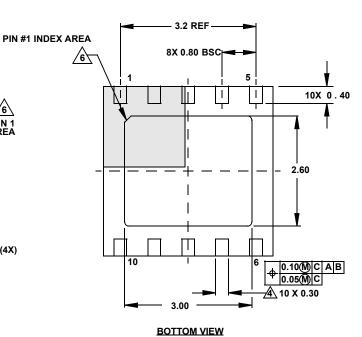
Package Outline Drawing

L10.4x4

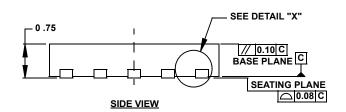
10 LEAD THIN DUAL FLAT NO-LEAD PLASTIC PACKAGE Rev 2, 4/15

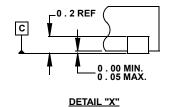




(3.00) (10 X 0.60) (3.80)(2.60)(8X 0.8) (10X 0.30)

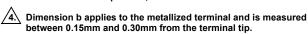
TYPICAL RECOMMENDED LAND PATTERN





NOTES:

- 1. Dimensions are in millimeters. Dimensions in () for Reference Only.
- 2. Dimensioning and tolerancing conform to AMSE Y14.5m-1994.
- Unless otherwise specified, tolerance : Decimal ± 0.05



Tiebar shown (if present) is a non-functional feature and may be located on any of the 4 sides (or ends).

The configuration of the pin #1 identifier is optional, but must be located within the zone indicated. The pin #1 identifier may be either a mold or mark feature.